INDEX

SECTION ONE

SECTION TWO

(PAGE 2 - 5)

GENERAL RULES APPLICABLE TO ALL CLASSES

MEETING PROCEDURE

CONDUCT OF MEETING

(PAGE 5 . 6)

SECTION THREE

(PAGES 7)

SECTION FOUR & FIVE (PAGES 8 - 21)

JUNIOR, PROD A, HOT ROD RULES

SECTION SIX

(PAGE 22 - 24)

1600 PROD ROD / DRIFT CLASSES

SECTION SEVEN
(PAGE 25 - 34)CONTACT CLASSES - F2 STOX
STREET & NATIONAL BANGERS

CONTACT INFORMATION PAGE 35

SCRUTINEERING PAGES 36 - 37

MOTORSPORT CAN BE DANGEROUS – READ PAGE 38

<u>ALL CLASSES</u> – UNLESS IT STATES YOU CAN DO IT YOU MUST ASSUME YOU CANNOT

These regulations have been written and compiled with the spirit of fair motorsport and competition in mind. Competitors are therefore expected to be responsible for the preparation of their cars and compete at any meetings attended in the same spirit with which they were written.

It is impossible to guarantee racers safety, dangerous & fatal accidents can and have happened, all racers compete at their own risk with no comeback whatsoever on the organisers / Landowner. It is recommended that racers take out Personnel Accident Insurance to cover them against injury whilst racing.

SECTION ONE

GENERAL RULES APPLICABLE TO ALL CLASSES

1. All racecars to be prepared according to the rules specified for each class in this Rule Book.

2. Clothing & Crash Helmets:

The wearing of crash helmets overalls and gloves is compulsory under practice and race conditions.

Overalls and gloves must be of a fire-retardant material. Overalls and gloves must be Proban treated or made of Nomex or Pyrovatex and comply with at least one of the following specifications, FIA Norme 86, FIA 8856-2000, SFI 3.2A/1 or higher, ISO14116, ISO11612, EN531, EN470-1.

The effectiveness of a fire retardant material is severely compromised by the ingress of any flammable substance, i.e. oil, grease, petrol or brake fluid etc. So therefore the responsibility for the fire retardant ability of the overalls is completely with the driver.

Segto and member clubs will take no responsibility for the effectiveness of the fire retardant material.

Proban treated garments can be washed domestically and in fact any garment treated by this method should be capable of withstanding up to 50 washing cycles using the approved instructions.

Crash helmets must comply with at least one of the following specifications, BS 6658, Snell 70, 80 & 90 EC 22.05 P/J0511884.

Crash helmets must not be fitted with a chin pad.

Helmets that do not comply will be confiscated.

Visors or goggles of shatterproof construction are compulsory under practice and race conditions.

The removal of visors or goggles under practice and race conditions is not permitted.

Neck braces are highly recommended, fire retardant neck braces are also highly recommended.

Neck braces are mandatary for all Junior drivers.

Fire retardant footwear is highly recommended.

Fire retardant balaclavas are highly recommended.

3. <u>Safety Belts / Harness</u>. Seat belts are compulsory under practice / race conditions and must be of the full harness type (minimum five point fixing) and comply with F.I.A. regulations. Push button release must be forward facing, not side facing. Rear fixing must be at 45 degrees to seat back for non-race high back bucket seats. If seat belts are involved in a severe accident it is recommended that they should

be discarded and replaced. Manufactured race seats with the correct slots for the harness to go through are allowed a maximum 45 degree angle point of fixing.

- 4. If your car stops during a race, either on track or the infield, you must stay in your car fully belted with your helmet on. If a race is Red Flagged only the racers on track may exit to the safe area of the infield. Racers on the infield must remain in their car even after a Red Flag.
- 5. If a race stoppage requires the medics to attend the racer, the racer will no longer be eligible to compete for the remainder of the meeting.
- 6. A car will be deemed to have left the circuit if all 4 wheels are on the centre green. In the event of a car leaving the circuit, the driver must exercise caution when re-joining. Anyone re-entering the circuit in a manner deemed reckless will be black flagged and face a further punishment.
- 7. Any deliberate contact on a car off the circuit may result in a load up for the offending driver with possible further sanctions.
- 8. A 5mph speed limit is imposed in spectator and pit areas. Racecars may not be 'tried out' in the pits. Contravention will result in suspension. No racecars in the spectator enclosure.
- 9. Drivers must not consume **Alcohol or use any illegal substances** including tobacco based during a meeting and may be banned. Anyone found to be under the influence of Alcohol or Drugs will not be allowed to race. Racers may be tested at any time.
- All rubbish & litter to be placed in the bins or taken home. <u>No Wheels</u> or Tyres or Batteries to be left at the track. Any offenders will be suspended or banned from racing.
- 11. All racers must present a suitable fire extinguisher at scrutineering.
- 12. All vehicles must be fitted with an efficient exhaust system. A decibel reading of 98 decibels measured on the track under racing conditions will be enforced. Cherry bomb exhausts are not allowed. The exhaust system must be isolated from the driver. Either beneath the floor or if run inside the car, the exhaust must be covered in casings of sound material.

Inadequate or faulty exhaust systems due to losing part of the exhaust while competing may result in disqualification.

- 13. All cars to have an efficient highback seat and head restrainer.
- 14. If bonnet, boot or doors come open / fall off automatic black flag.
- 15. Cars with punctured tyres must stop racing or be black flagged.

- 16. <u>Dangerous or malicious</u> driving by Teams or Individuals will result in suspension.
- 17. Physical violence or threats between racers, mechanics or spectators will not be tolerated and may result in suspension. Racers may face punishment for physical or verbal abuse by their Children / Parents / Mechanics / Supporters. Directed to anyone.
- 18. Physical violence or threats to any person helping to run the meetings will mean automatic suspension.
- 19. Race Controller's and Clerk of the Course decisions are FINAL.
- 20. Standing lights start for ALL classes. Starting procedures:-

	RED	- Prepare.
	GREEN	- Go.
	RED	- Race stopped or end of race.
	Jumping the start - proce back of the grid.	dure will be repeated with offender going to
21.	FLAGS:	
	GREEN	- Prepare for start light procedure.
	YELLOW	- Obstruction on track, drive with caution.
	BLACK	- You are disqualified, pull into the centre.
	RED	- Race is stopped or stop racing at the end of the race
	WHITE WITH BLACK X BLUE	 Warning, you will be docked one place. Non Contact, hold your line or make way
		for overtaking cars
	CHEQUERED	- End of race, keep racing until red flags and lights are shown.
~~	In all alassas Disale a	nd Diack Orace flame and recorded with

- 22. In all classes Black and Black Cross flags are recorded with Championship points deducted at the end of the season. Black flag = 5 points deducted. $5 \times Cross$ flag = 5 points deducted.
- 23. Number of Laps/Points Number of laps is determined by the number of racers and will be shown at start of each race. Points in non contact classes are awarded for each race descend from 10 points down to 1 point. 1st. 10 2nd. 9 3rd. 8 4th. 7 5th. 6 6th. 5 7th. 4 8th. 3 9th. 2 10th. 1.
 Points for Bangers and Street Bangers are awarded for each race 1st. 6 2nd. 5 3rd. 4 4th. 3 5th. 2 6th. 1 Two attendance points per meeting will be awarded to each competitor that competes.

Overall club champion will be the driver who accumulates the highest number of points over the whole season, and has received minimal disciplinary action.

- 24. All racing at Standlake is graded. Racers must paint their roof according to whichever grade they have attained. Racers grades may be amended at any time including during a meeting. All cars to have roof fin minimum 6+numbers black on white. Bangers 2ft x 1½ ft. Race number also to be shown on doors.
- 25. Racing can be dangerous & accidents do happen, all racers compete at their own risk with no comeback whatsoever on the organisers / Landowner. It is recommended that racers take out Personnel Accident Insurance to cover them against injury whilst racing.
- 26. Will all racers please drive carefully through surrounding villages when driving to and from Standlake Arena.
- 27. The scrutineers and promotions decisions are final.

SECTION TWO - MEETING PROCEDURE

- 1. <u>Accidents.</u> In the event of an accident only the course marshals, club officials, Safety Officer and First Aid personnel will be permitted on to the circuit. Under No Circumstances whatsoever unless specifically directed by the Clerk of the Course, will Parents, co-drivers, mechanics or friends be allowed on the circuit.
- <u>Vehicle Eligibility.</u> Club officials/scrutineers reserve the right to strip or seal engine and/or components as deemed necessary on the day. No compensation fee will be paid. Competitors with illegal vehicles will be disqualified from the championship and all points forfeited.
- 3. <u>**Rejection.**</u> Club officials reserve the right at all times to reject any car which in their considered opinion represents an attempt to defeat the regulations, even though it may comply with the letter of the regulations.
- 4. <u>**Grading.**</u> A grading system for drivers is determined by points, Gold roof denotes class champion. Drivers are responsible for finding out their grade. Drivers will be graded after every meeting. A driver may be upgraded on the day in the fairness of the sport to other competing drivers. The officials reserve the right to re-grade any driver at an

event. This will be decided by clerk of the course, drivers will be informed before the start of any race.

5. <u>**GRIDS**</u> Lining up - Grid sheets are posted for non contact classes, drivers are responsible for finding out their grid position. On entering the track to race all racers must proceed straight to their grid position and line up. Extra rolling lang are not allowed, spinning

grid position and line up. Extra rolling laps are not allowed, spinning wheels and static burnouts are not allowed.

Any car not lining up in their correct place will be moved to the rear of the grid.

- 6. **<u>Roof Grades</u>** must be shown. Whole roof painted or min (4+) 102mm strip on both sides (4+) 102mm above the gutter line.
- 7. <u>Number of Drivers per Car</u>. The number of the drivers per car at points meetings is one. Once a driver has raced in a particular meeting it is not possible for that driver to exchange, borrow/buy or lend a car with/from/to another competitor for use at said meeting. Any drivers found responsible for permitting a unlicensed and or

Any drivers found responsible for permitting a unlicensed and or unindemnified person to enter the raceway in their vehicle will result in both parties receiving an immediate long term suspension.

8. <u>Indemnity Forms</u>. An indemnity / scrutineering form must be signed by the competing driver before the racing starts. Failure to conform will result in driver and all concerned being banned.

STANDLAKE ARENA 2020 SECTION THREE - CONDUCT OF MEETING

- <u>Conditions</u>. It is mandatory that a competitor shall not take part in any competition organised by Standlake Arena unless he/she is in possession of a current competition license. Competitors under 18 years of age shall obtain a signature of Parent/Guardian. The indemnification must be signed using correct name, a Nom De Plume is not legal and will not be accepted. Officials and/or drivers must not consume drugs / alcohol during a meeting as they may be banned from that meeting.
- 2. <u>Noise.</u> Please keep noise to a minimum until 11am when practice or racing begins. i.e. no loud revving of engines.
- 3. <u>Speed limit.</u> A speed limit of 5 mph. is imposed in all public sections of the field, the approaches to it and the paddock. This applies to all vehicles whether racing or not. Racecars may not be tried out, in the interest of safety anyone offending against this regulation will be summarily banned from the meeting and where applicable forfeit his/her entry fee. No warning will be given.
- 4. <u>Scrutineering and Signing On</u>. Upon arrival competitors should proceed to the pit area, unload competition vehicle and then proceed to remove all loose equipment. The competitor shall make certain the vehicle is ready for racing and proceed slowly and quietly to the SCRUTINEERING area, taking with him/her their license rule book, crash helmet and visor as these will be inspected. Vehicles and equipment will be inspected for general safety and conformity with these regulations. Provided that the vehicle is considered satisfactory by the scrutineer, the driver will be handed back his signed log book. Competition cars shall be returned to pit area to wait for racing to commence. The driver will have to pay any outstanding fees before receiving permission to race.
- 5. **<u>Race Control.</u>** is out of bounds to all during racing.
- 6. Anyone tampering with any track equipment or safety fences will be banned from Standlake Arena. **Parents are responsible for their children's actions at all time while at the venue.**
- 7. All persons attending this event are made aware that 'Motor Racing can be Dangerous'

SECTION FOUR - JUNIOR, PROD A, HOT ROD RULES

<u>UNLESS IT STATES YOU CAN DO IT,</u>

YOU MUST ASSUME THAT YOU CANNOT

JUNIOR RULES

1000cc Mini Saloons only.No fuel injection2 Wheel drive only.Dash barWindow net (not metallic)Crotch strapDouble door bars off side (Drivers side)Minimum 14" steering wheelSingle door bar near side (passenger)Padded steering columnDrivers must wear a neck brace"J" on roofNo locked differentialCrotch strap

Standlake Arena restrictor plate must be purchased fitted.

No Juniors allowed to race until their 10th birthday and then they must be able satisfy the promotion as to their capabilities to handle their car under race conditions.

Birth certificate / Passport or proof of age is required when first registering to race at Standlake.

Upper age cut off date is August 31st.

If your 17th birthday is before August 31st you may:

Race in the seniors for the whole season.

Race in the Juniors but change to the seniors immediately you are 17 years old.

If your 17th birthday is after August 31st you may:

Race the whole season in the Juniors.

Change to the seniors when you are 17.

Proven racers may start in the seniors earlier, with the promoters consent.

Supervised practice will be run at all race meetings . time permitting. We strongly advise, all Juniors arrive and scrutineer in time to allow participation in this session.

- 1. All car preparation / engine build as per Prod A except: Mini Saloons only (No estates or pickups).
- 2. All junior racing is **NON CONTACT.**
- 3. No car sharing, one car only to be used at any meeting.

- 4. To start with cars should have two front seats and harness until the promotion is satisfied that the junior is safe and able to race by her or himself.
- 5. Great care must be taken driving through the pits. A 5mph speed limit is imposed in the pits. No passengers other than Parent / Guardian. Contravention may result in suspension.
- 6. All safety wear to be worn until off of the circuit.
- 7. Roll cages: as Prod A rules. Roll cages that are cut for removing or refitting must have a sleeve welded all the way round the outside, sleeve must be at least 2 inches either side of joint. Welds must only be covered with paint (**NO MASTIC**).
- 8. Junior racers to be graded as other classes.
- 9. Intimidation bullying or general misbehaviour by **JUNIOR RACERS**, **PARENTS**, **GUARDIANS OR OTHERS WILL NOT** be tolerated and may result in suspension.
- 10. These rules are primarily for drivers safety, it is however impossible to guarantee drivers safety and all racers should realise they race at their own risk. It is recommended that all racers take out their own Personal Accident Insurance to cover them against injury whilst racing.
- 11. As with other classes, Race Controller's and clerk of the course decisions are **FINAL**.

Junior and parent or guardian to have read and understood race rules issued to all racers.

For full preparation of cars see section five

PROD A RULES Full Rules at www.segto.net

Any reference to engines in rules 1 to 62 refers to engines with one camshaft. Rule 62 refers to engines with multi valve, multi camshaft and multipoint fuel injection.

- 1. The permitted drive configuration is vehicles fitted with engines of up to 1000cc front wheel drive OHV or single OHC or rear wheel drive fitted with engines of up to 1100cc of OHV or single OHC configuration.
- 2. Later body shells can be fitted with earlier engines provided they are the same manufacturer. The later body shell used must have been originally fitted with an engine of the same or smaller cubic capacity as the earlier engine being fitted.
- 3. Due to valve springs for 1000cc OHV Vauxhall being unavailable from Manufacturers or Factors, the following alterations are permitted: 1400cc 8 valveOHC valve springs are permitted with the addition of either one solid spacer under exhaust valve spring or original turntable ground off, or the centre of 1400cc turntable machined to fit valve guide. The solid spacer used must not measure any more than 7mm. Part numbers for 1400cc components, Spring 90265608 G.M. Spring VSP 954255 (Factor) Turntable 90106266. Washer 90128720.
- 4. Push rod or OHC engines as homologation list.
- 5. Single point fuel injection is permitted. The fuel injection system used must be the standard original equipment fitted by the original engine/vehicle manufacturer.
- 6. Maximum 1 spark plug per cylinder
- 7. Electronic ignition is permitted if fitted as standard.
- 8. The fitting of after market electronic ignition is also permitted to cars that do not have electronic ignition as standard. After market ignition systems should have the same ignition advance curve as a standard ignition system. Programmable or re-mapped systems are not permitted.
- 9. Single engine only.
- 10. Anti Roll bars are not permitted on Novas & Corsas
- 11. Cars must be of a model originally fitted with 1 only single choke or twin choke carburettor.
- 12. All cars must retain the original carburettor model, the carburettor used must be the standard original equipment fitted by the original engine/vehicle manufacturer.
- 13. A max of 2 valves per cylinder is permitted.
- 14. Inlet and exhaust valves must remain standard size for the engine used.
- 15. Cooper S, GT., Rallies, Sports, Special Editions, or engine parts are not permitted.
- 16. ECUqs must remain standard with standard manufacturerqs factory settings. The ECU that is used must be the unit that was fitted by the vehicle manufacturer for the engine that is fitted to the racecar. No

Dynojet Power Commander type plug in fuel and ignition adjusting modules are permitted. All identification numbers, stickers and labels on the ECU must remain on the ECU in an unmodified and undamaged condition. Any ECU found to have the identification numbers, stickers or labels tampered with or removed will be deemed to be illegal. If a driver refuses to allow SEGTO to fit an ECU they will be deemed illegal.

- 17. The maximum permitted overbore is 0.060" or metric equivalent.
- 18. Aftermarket replacement camshafts are permitted, but must be within the original manufacturers standard tolerances. It is the responsibility of the driver to ensure that any camshaft fitted to their racecar complies with this rule.
- 19. Manufacturersqdowel or woodruff keys must be fitted as standard.
- 20. Engine balancing is permitted, no machining of pistons except for balancing purposes and this can only be carried out on the inside surface of pistons.
- 21. One piston and one con rod must remain as standard.
- 22. Pistons must not protrude above block face. Some manufacturers have pistons that protrude as standard, so particular vehicles will be checked on their merit, according to manufactureros tolerances, for that specific vehicle.
- 23. Competition pistons are not permitted.
- 24. ARP nuts and bolts are permitted.
- 25. Centre main crankshaft straps are not permitted.
- 26. When closed the valve head must protrude into the combustion chamber and not be recessed.
- 27. Valve springs must remain standard to the engine used.
- 28. Matching or machining of carb to inlet or manifold to block is not permitted.
- 29. Inlet and exhaust manifold must remain as standard.
- 30. Head numbers 12A 1456 2A 629 Minis or % Plus" CAM 4810.
- 31. Cylinder heads may be skimmed, but no modification to oilways.
- 32. Lead free inserts & 3 angled valve seats may be used.
- 33. Oil pump pick-ups may be relocated.
- 34. Sumps may be baffled.
- 35. BL "A+" 1000cc engines are permitted. Crank, rods & pistons must remain as standard to block.
- 36. "S" type distributors on BL A series engines are not permitted.
- 37. Distributors must remain as standard and if fitted, the vacuum advance mechanism must be capable of working.
- 38. A+1000cc camshafts, heads and springs may be interchanged with A series 1000cc or vice versa.
- 39. Duplex timing chains are not permitted, unless fitted as standard.
- 40. Air filters are free.
- 41. Ram pipes or air scoops are not permitted.

- 42. Forced induction is not permitted.
- 43. Carburettor butterfly must not be modified or removed.
- 44. Carburettor choke flaps and spindles may be removed.
- 45. All cars must retain original carburettor model. With a maximum choke size of $1\frac{1}{2}$ " or 38mm. This means that a single choke carburettor can have a single choke of a maximum choke size of $1\frac{1}{2}$ " or 38mm. On a twin choke carburettor neither choke size can be larger than $1\frac{1}{2}$ " or 38mm.
- 46. S.U. Needles must remain round.
- 47. Twin or single specialist carburettors are not permitted
- 48. All casting and or forging marks must remain.
- 49. All gearboxes must retain all gears.
- 50. NOVA & Corsa gearboxes must retain 1.96 second gear. Final drive allowed 3.7, 3.9, or 4.1
- 51. Gearboxes and axles must be as originally fitted to the car with no modifications. Nissan Micra 8 valve must use 4 speed gearbox. Coil over shock absorbers are not permitted, unless fitted as standard.
- 52. Relocation of shock absorbers mountings is not permitted.
- 53. No competition or limited slip differentials are permitted.
- 54. Differential may be locked completely by welding.
- 55. Out put drives & drive shafts must be within the manufacturersqmodel range.
- 56. Shock absorbers may be up rated.
- 57. Coil over shock absorbers are not permitted, unless fitted as standard.
- 58. Relocation of shock absorbers mountings is not permitted.
- 59. Steering quick racks are not permitted.
- 60. Airfoils and spoilers are not permitted.
- 61. Electronic or any other form of traction control is not permitted.
- 62. Cars with multi valve, multi camshaft and multipoint fuel injection are permitted. With the following stipulations: -
- a. The engine capacity must not exceed 1000cc.
- b. The engine power output must not exceed 65 bhp as stated by the vehicle manufacturer.
- c. Modifications to the engine, fuel injection system, ignition system or ECU are not permitted.
- d. The ECU used must be the standard original ECU fitted by the original vehicle manufacturer.
- e. All identification numbers, stickers and labels on the ECU must remain on the ECU in an unmodified and undamaged condition. Any ECU found to have the identification numbers, stickers or labels tampered with or removed will be deemed to be illegal.
- f. Electric fuel pumps may be replaced with external pumps but tanks must have return line fitted and working as per standard operation of fuel system on the car being used.
- g. Catalytic converters may be removed.

- h. Multi valve, multipoint fuel injection engines are only to be fitted to cars they were originally produced in by the original manufacturer. Fitting new engines to older cars is not permitted.
- i. All non-engine permitted modifications are as per group rules.
- j. Gearboxes must be as originally fitted to the car with no modifications. Nissan Micra 16 valve must use 5 speed gearbox.
- k. From the start of the 2018 season the ODB plug unit must be connected and working as part of the wiring loom of the race car.

For full preparation of cars see section five

HOT ROD RULES Full Rules at www.segto.net

- 1. Any car or pickup fitted with any make or type of engine of unlimited engine size.
- 2. Engine can be in any position with any drive configuration.
- 3. Engine modifications are free.
- 4. Twin engines are permitted.
- 5. RWD rear engine the rear bulkhead can finish at the bottom of the rear side window aperture, with a shield at 45deg. To shield the driver.
- 6. All chains on chain driven cars must have adequate protection from drivers and other competitors.
- 7. Oil coolers must not be in window aperture.
- 8. Transmissions, axles and suspensions free.
- 9. Space frames are permitted.
- 10. Wheel width must not exceed 10+wide.
- 11. Tyre size and type are free.
- 12. Full composite body shell is permitted.
- 13. Composite-bodied cars fitted with space frames must have steel plate welded to roll cage of minimum thickness 16swg over the driver**\$** head.
- 14. Composite material replacement bonnets, boots and doors are permitted
- 15. Any composite must not exceed ¼" (6mm) thick.
- 16. Shock absorbers may be up rated and the mountings relocated.
- 17. Electronic or any other form of traction control is not permitted.

For full preparation of cars see section five

STANDLAKE ARENA 2020 SECTION FIVE – SEGTO classes

RULES APPLICABLE TO JUNIORS, PROD A, HOT RODS

1. Presentation of cars. All vehicles used, i.e. saloons, hatchbacks, pickups must retain the manufacturer's original silhouette, i.e. no cut downs. If a hatchback is used it must be fitted with original tailgate. Vehicles must be presented in a clean and tidy condition. All body panels, doors, bonnets and wings must be securely attached. Doors bonnet and boot must be securely retained with quick release fixing s. Bungee straps and rubber hooks alone are not adequate. If any of the above become detached during racing this may incur a penalty. Boot floor must remain as standard if spare wheel well is excessively corroded it may be removed but must be replaced with material no more than original thickness in flat steel. No saloons shall be fitted with dumb irons or structural steel fenders, such as angle irons, joists, tubes or other circular or rectangle section at the front, rear, and sides of cars. Original steel bumpers to be removed. Integral plastic bumpers are permitted. Radiator or any other cooling system pipes that run through the driver's compartment must be of metal and completely shielded from the driver. Ballast in any form is not permitted. (Juniors, Prod A distributors must be fitted with vacuum capable of working). No distributor protection allowed. Electronic traction control not permitted. Isolator switch must be in the rear drivers side triangle on the roll cage. Towing eyes front and rear are recommended.

2. Body Shells & Suspension - Juniors - Prod A

The body shell and sub frame of all cars must be of steel as standard. Bonnets, boots & doors may be skinned. Doors must be able to be opened from the inside and outside. Drivers must be able to open door from inside while sitting in the seat. Apart from one-piece fronts on BL Minis which must be detachable as a whole and be clipped with bonnet pins or clips, not bolted. Cars with detachable one piece front, steel or otherwise will be allowed 2 lengths of 1" (25mm) x 1" (25mm) box or round tube of no more than 10swg bolted at both ends diagonally from flitch panel to subframe, (see figure 1).

Flip fronts, one piece detachable fronts (where inner flitches have been removed) can be fitted with 2 x 13mm headed bolts on inside/A panel, and plate same size as body work, 2 pins or clips on top. Grilles must not be replaced with checker plate. No welded grille. All internal structural bodywork must be retained, no drilling of structural panels i.e:- door posts, floor, inner wings, bulkheads and tailgate.



Inner flitches forward of front suspension point may be removed no strengthening allowed, and must not be braced. A bar to support grille may be used no more than 18 gauge maximum, and must be %4+ section (2+) 5cm x (1+) 2.5cm, inner wing must not be cut within the suspension. All saloons must retain their original or soundly constructed substitute rear parcel shelf. Shock absorbers may be uprated and the mountings relocated. Coil over shock absorbers are not permitted, unless fitted as standard. No other suspension modifications, apart from camber/caster, KPI improvements allowed. Standard items may be lowered. Quick steering racks are not permitted. No aerofoils, spoilers or air scoops, if arches and sills are fitted, they must not exceed 2+(50mm) wide at their uppermost point of fixing. All sharp edges must be made smooth. If the original front panels are not available (i.e. Starlets), a replacement flat panel of not more than 18g. Mild steel may be used, & must be straight & flat but must not exceed past the front edge of the front wing. Polley type front panels and plastic bumpers may be fitted. It is prohibited to reinforce the front apron/panel. Suspension must not be adjustable.

Hot Rods - Any fibreglass must not exceed ¼" (6mm) thick. GRP bodied Hot Rods fitted with space frames must have steel plate welded to roll cage under roof. Kevlar doors are permitted. Skirts or extension sills are permitted but must not exceed the original panel part thickness if constructed of steel. All sharp edges must be made smooth. No double skinning of body panels allowed. Any patching of exterior panels must not exceed the thickness of original panel part. All drivers compartments must remain metal and sealed from the track. Both front doors must open with easily accessible fixings. Cut down doors are not permitted. Doors must open on hinges or be detachable. Fibreglass or Kevlar panels may be used to substitute any exterior panels. Any non-original engine/body configuration must

be fitted with a 10 gauge scatter shield bolted to bellhousing between the engine and driver. Towing eyes front and rear are recommended.

- 3. <u>Engine Sealing.</u> It will be the drivers responsibility to ensure that the following bolts are drilled to enable the engine to be sealed should the need arise.
 - a. Junior, Prod A:
 - b. 1 Head Bolt 1 Block to Bellhousing Bolt.
 - c. 1 Sump to Block Bolt. 1 Timing Cover Bolt.
 - d. 1 Inlet Manifold Bolt. 1 Rocker Box head Bolt
 - e. 1 Carb to Manifold Bolt. 1 Diff Bolt
- 4. <u>Sharp Edges.</u> All sharp edges must be smoothed off. All cars must be of sound construction and condition, and must have a positive fastening on all doors and body parts:- there must be no dangerous sharp edges to bodywork. All cars that roll will be subject to Re-Scrutineering
- 5. **Fireproof Bulkheads.** All cars must have protective bulkheads of non-flammable material between the engine and driver, and between the fuel tank and driver, capable of preventing the passage of fluid, flame or steam, etc. All gaps must be sealed with flame retardant material.
- 6. <u>Fire Extinguishers.</u> Fire extinguishers in race car is optional, but all drivers must have one with their race number stamped/painted on it and it must be taken to scrutineering. If fixed in the car drivers must familiarise themselves with the method of operation of their respective extinguishers. Fire extinguishers must be a minimum of .9 kilo. size.
- 7. <u>Fuel Lines and Tanks.</u> Petrol from Service Stations pumps only. Fuel additives permitted. Fuel lines must run inside the car, and be of metal. Where fuel line passes through the bulkhead or panel it must be protected by properly fitted grommets in rubber or other suitable material to prevent chafing. Proprietary fuel taps are permitted. There must be no rubber joints in the drivers compartment. Tanks must be of a maximum 2-gallon capacity and fitted with a breather vent open below the bottom level of the tank which continues through the floor to prevent spillage if inverted. Breather pipe must have a non return valve. Tanks must have positive sealing caps. Original fuel tanks

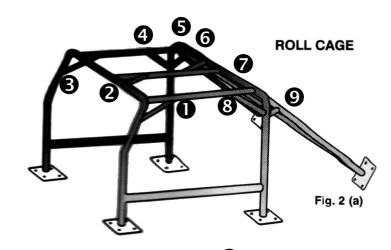
must be removed. The tank must be isolated from the driver behind a fireproof bulkhead or in a fireproof box, at the furthest practicable point from the driver and engine compartment in the rear of car, within the confines of the roll cage, and securely fitted. Scrutineers to advise driver of opened engine race cars they must have adequate protection from fuel tanks, not only for driver also other competitors. Any oil pipe that runs through the drivers compartment must be steel braided.

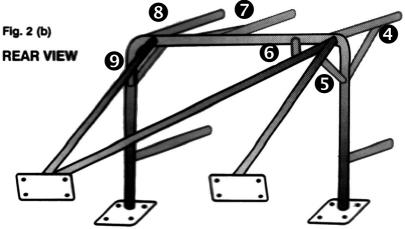
- 8. <u>Nitrous Oxide.</u> No injection of Nitrous Oxide or any forced induction of gas of this type is permitted in any class.
- 9. Roll Bars / Cages. All non contact groups must have a soundly constructed full roll cage (see diagram figures 2a & 2b.) fixed to the body or chassis, welded to footplate minimum size 4" x 4" (or 100mm x 100mm) bolted or welded to car. The surrounding floor area must be sound. Minimum requirements for all cages are 11/4" (30mm) tube or 1¹/₄" box section (30mm x 30mm) of not less than 12swg. (2.5mm). Two bracing struts must be fitted to the rear hoop. A centre bar from the front to rear between the main hoops must be fitted, or this may be diagonal form corner to corner. A diagonal bracing strut must be fitted from the drivers head to lower fixing of rear bar. (see figure 2b) All joints must be welded or bolted if on an approved manufacturers roll cage. If full width hoops are cut and welded there must be additional webs welded or bolted minimum size 2" x 2" x 10 gauge (50mm x 50mm). All welded in roll cages must have webgs on all welded roof joints, a total of nine webos in roof joints, or tubes may be fitted to triangulate right angles. All bolt together roll cages must have a minimum of two (2) bolts per joint if not they must have webs. A 'chicken bar' must be fitted at hip height on drivers side in the door aperture, (Specials on both sides) minimum tube size as for roll cages, welded or bolted between front and rear uprights of roll cage. Chassis/roll cage must stop 6+ short of front & rear panel. Allov cages are not permitted.

Space Frames for Hot Rods: All body shells must retain original silhouette with complete steel roof. The construction of space frame vehicles must have roll cage or drivers cell constructed of round or square section tube. Any construction other than engine/gearbox and suspension supports forward of front suspension & behind rear suspension must not be of a type that can be classed as ironing up. Any heavy metal i.e. Chassis/roll cage must stop 6+ short of front & rear panel.

Minimum Roll cage tube sizes: Round 30mm or $1\frac{1}{4}$ " dia. Square 30mm x 30mm or $1\frac{1}{4}$ " x $1\frac{1}{4}$ " Minimum thickness of 2.64mm or 12swg. Alloy Cages are not permitted.

The scrutineercs decision is final.





- 10. <u>Batteries.</u> All must be covered with a non-metallic material and securely fixed so they do not become dislodged in the event of an accident of any kind. If fitted inside the car driving compartment, they must be securely fitted within a box and leak proofed, if fitted in the boot the battery must be segregated from the fuel tank and covered in non-metallic material. Maximum two batteries to be fitted, and these of reasonable size 2 x 6volt or 2 x 12volt.
- 11. <u>Master switch/ignition switch on all groups.</u> Key type ignition switches must not be used. Only lever operated or push/pull switches will be accepted, and must be marked "ON" and "OFF". Steering lock mechanisms must be removed. Isolator switch must be in the rear drivers side triangle on the roll cage and must be capable of isolating battery and cutting engine. And must be marked On/Off.
- 12. <u>Brake Lights.</u> All cars must be equipped with two rear lights of the anti-crash type, i.e. fog lights, fitted one each side of rear of car. One multi LED unit is permitted. On saloons inside rear window aperture. These must be operated by depression of the car foot brake pedal only.
- 13. <u>Starter Motor.</u> Starter motors must be fitted and be capable of starting the engine at all times.
- 14. <u>Wheel Spacers:</u> are not permitted in Juniors or Prod A groups, (Hot Rods fitted with wheel spacers must not exceed exceeding 1" (25mm) thickness. Multiple or laminated spacers prohibited.
- 15. Wheels Tyres and Brakes. Brake pipes must run through the drivers compartment. Efficient brakes must be on all wheels at all times, Hand brake is optional. Cars must not have more than four wheels, All nuts securing wheels to be of steel and in thread contact over a minimum length of 1 ½ times bolt/stud diameter. Safety wheel nuts to prevent wheels pulling off over standard nut are recommended. Tubed tyres are recommended. All cars must retain same diameter wheels on same axle. Sidewall gaiters are not permitted. Any ECE (Economic Commission for Europe) approved tyre within the size constraints for a said group is permitted in production groups A, B, Mod C and Juniors. The E mark will be in the form of a circle or rectangle containing the letter "E" or "e" followed by a number. A large letter "E" indicates ECE type approval. A small letter "e" indicates compliance with EEC Directive 92/23/EEC.

<u>Juniors, Prod A.</u> Brakes are free within the manufacturers model range. Adjustable bias brakes valves are not permitted. All groups can use alloy wheels provided correct wheel nuts and studs/bolts are used. Wheel diameters are free but must not exceed 6+J width. Wheel spacers must not be used unless fitted as standard equipment for the cars concerned. Any disc 7 or 7 $\frac{1}{2}$ ‰single pot calipers only. No vented discs, unless fitted as standard. No modification to rear brakes. All road legal tyres permitted and maximum tyre size must not exceed 560 or 175. Yokohama A032R are permitted. Colway max sport intermediates are not allowed.

Hot Rods - Efficient brakes must be on all wheels at all times. Brakes are free within manufacturers range. Wheel width must not exceed 10J. Outside edges of tyres must remain within the confines of the bodywork. Tubed tyres are recommended. No more than two wheels to be fitted to one axle. All cars must retain same diameter wheels on same axle. No stud or chained tyres permitted. Sidewall gaiters are not permitted. Efficient brakes must be on all wheels at all times. Brake pipes must run through the drivers compartment.

- 16. <u>Exhaust Systems.</u> All vehicles must have efficient exhaust system. A decibel reading of 98 decibels measured on the track under racing conditions will be enforced. The exhaust system must be isolated from the driver i.e. beneath the floor or if run inside the car, secured (for protection purposes) in casings of sound material. Inadequate / faulty systems or losing part of the exhaust while competing may result in disqualification. No cherry bombs.
- 17. <u>Racing Numbers.</u> Racing numbers will be allocated when enrolling with a club. Numbers must be displayed on both sides of the vehicle and may be of a contrasting colour, and as large as possible, minimum 10 inches high with a stroke width minimum of 1.5 inches. The club prefix X must also be displayed before the number, minimum of 4 inches high (102mm). All cars must have a roof fin fitted above the gutter line, not to the side of vehicle. The roof fin must be white and be big enough to carry a solid black club prefix before the number, minimum 4 inches high, with a stroke width minimum of half an inch, and solid black numbers, minimum 6+ (153mm) high and minimum stroke width 1+ (25mm). It is the drivers responsibility to ensure their vehicles prefix and numbers can be clearly seen to enable them to be lap scored.
- 18. <u>Mirrors.</u> Vehicles must be fitted with adequate rear view mirror/s, glass is not recommended.

- 19. <u>**Glass.**</u> The only glass permitted is a laminated windscreen. Side windows and rear screen if fitted must be Lexan only. All windows must be clear not tinted If fitted with windscreen wiper/washer, washer tank must not exceed 4 gallons capacity and must be fitted immediately behind the drivers seat. A non-metallic door net must be fitted on all vehicles excluding Specials.
- 20. <u>Safety Belts / Harness</u>. Seat belts are compulsory under practice / race conditions and must be of the full harness type (minimum five point fixing) and comply with F.I.A. regulations. Push button release must be forward facing, not side facing. Rear fixing must be at 45 degrees to seat back for non-race high back bucket seats. If seat belts are involved in a severe accident it is recommended that they should be discarded and replaced. Manufactured race seats with the correct slots for the harness to go through are allowed a maximum 45 degree angle point of fixing.
- 21. Seats must remain in or as near to original position and must not tilt, hinge or fold. Seats must be bolted to a soundly constructed floor at four points. If runners are fitted to the seat, both sides must be bolted together. You may use original seat belt anchorage points if positioned appropriately providing the area is sound. When bolted through the floor, seat belt fixings must have a minimum size plate/washer of aprox 3+x 3+x 1/8+(75 mm x 75 mm x 2.6 mm) under floor, through which seat belt fixing must pass. Fibreglass seats are not permitted but Kevlar seats are accepted. Head restraint incorporated in your seat is compulsory.
- 22. <u>Loose Equipment</u>. All loose equipment must be removed from inside the vehicle when presented at scrutineering.

1600 PRODUCTION RODS . Min age 17yrs

- 1. All cars to be absolutely of standard manufacture with no engine transplants or carburation mods. Cars up to 1600cc front wheel drive only. Fuel injection allowed. No four wheel drive.
- 2. Fuel injection may be changed to standard carbs within the manufacturers range.
- No cambered wheels, or modified shock absorbers. Steel or alloy wheels not to exceed 6J. Standard road tyres only. No racing or competition tyres. No Hoosier or R suffix Yokohama tyres. Identical wheel size and tyre profile on a single axle when racing. No tyre gaiters.
- 4. No locked or limit slip diffs.
- 5. See Common Rules for further prep.

DRIFT RODS Min age 17yrs

- 1. All cars must be rear wheel drive with no cc limit. Engine swaps allowed. No Pickups, MPVs, Yanks, 4 wheel drive or Limos
- 2. Injection, Turbo / Supercharged allowed. Carb conversions allowed.
- 3. Limit slip / locked diffs allowed. Any size wheel or tyre.
- 4. Cars may Race or Drift.
- 5. See Common Rules for further prep.

COMMON RULES APPLICABLE TO 1600 PRODUCTION RODS AND DRIFT RODS

- 1. All racing to be strictly non-contact with severe punishment for offenders using banger tactics.
- 2. Drivers will be graded according to their ability and results.
- 3. Fast cars suitable for short circuit racing only, no MPV \$.
- 4. Races to be of a duration according to car numbers.
- 5. All cars to be of steel construction with sunshine roofs plated over.
- 6. All interiors, mouldings and lights, to be completely stripped. Laminated windscreens may be retained, all other glass to be

removed. Original fuel tank to be removed and replaced with a tank (maximum 4 gallons) incorporating a vent pipe through the floor. Steering locks to be removed.

- 7. Drift rods may retain original fuel tank if it is above or forward of the rear axle.
- 8. Full rollcage to Section 3 spec recommended. Minimum requirement is an adequate H frame securely bolted to floor and roof to form a roll cage behind driver. Bonnets maybe secured with 2 pins with R clips.
- 9. No metal bumpers, plastic bumpers may be retained. Drawbars to be completely removed. Strictly no armouring anywhere on car.
- 10. All cars to have <u>full silencer system</u>, i.e. resonator box and silencer. No cherry bombs. Noisy cars will not allowed to race.
- 11. Cars to have 4 wheel brakes at all times. If brakes fail, cars to come off. All cars to have 2 brake lights in rear window.
- 12. Radiators in original position, batteries to be secure and covered.
- 13. High backed seat including head restrainer to be solid and securely fastened.
- 14. Cars to be fitted with proprietary or approved 4 point min safety harness, securely bolted with large washers and plated to sound metal
- 15. Suspension may only be lowered by cutting or heating and squashing original springs. Drive shafts must remain standard to car used.
- 16. All race cars must be painted and maintained in a tidy and presentable race condition. Roof grades to be painted accordingly, whole roof or min 4+strip down both sides of the roof.
- 17. All cars to display race numbers clearly on doors and roof fins. Roof fins must be black on white or white on black.
- 18. All racers must present a suitable fire extinguisher at scutineering, the extinguisher must remain accessible in the racers pit area for the duration of the days racing.
- 19. All drivers must wear when racing, Fireproof overalls (Proban), gloves, Crash helmet which must have one of the following British Standard Numbers visible to the Scrutineer, BS 2495, 6658, Snell 70,80 & 90, EC22.05, P/J0511884 with visor and or goggles. Neck braces are also advisable. (Lace up neck braces must not be worn).
- 20. These rules are primarily for drivers safety, it is however impossible to guarantee drivers safety and all racers should realise they race at their own risk. It is recommended that all racers take out their own Personal Accident Insurance to cover them against injury whilst racing.

STANDLAKE ARENA 2020 SECTION SEVEN – CONTACT RACING

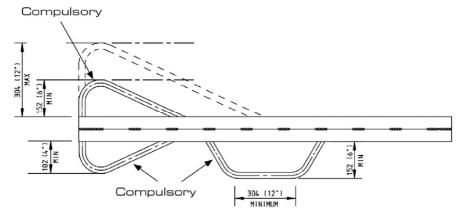
F2 STOX - Min age 17yrs.

Any car built to Brisca F2 or Spedeworth Superstox up to the current specification is allowed.

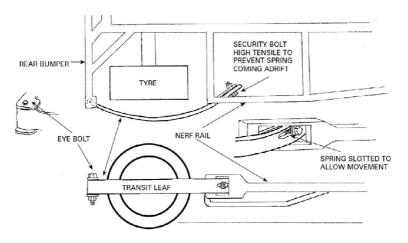
The Following Safety Regulations will apply without exception:-

- 1. A solid floor MUST be installed in the driver¢ compartment (cab). The cab floor MUST extend rearwards beyond the front edge of the drivers seat (behind the drivers Knees).
- 2. A vertical side protection plate of 3mm MINIUM thickness steel Must be welded between The main (top) and lower chassis rails to cover the entire side area of the drivers foot well on BOTH sides of the car. A head rest must be fitted behind the drivers seat with a 3mm plate minimum thickness of 3mm x 6inch square.
- 3. A rectangular steel plate MUST be bolted to the base of the seat or welded to the chassis directly under the seat to protect the driver from the rear axle, differential and prop shaft. A steel hoop MUST be fitted around the prop shaft attached to seat plate designed to catch the prop shaft in the event of breakage.
- 4. Fuel tanks fitted outside of the main chassis rails Must be constructed of steel or Aluminium with a minimum 2mm wall thickness. The filler cap MUST be of a metal threaded screw type. The fuel tank Must have a breather pipe that prevents spillage in case of inversion. A one way valve fitted to breather is recommended. The fuel feed pipe MUST enter tank at or near to the top. The fuel tank MUST be securely fitted and MUST be protected from intrusion by an additional single steel plate or steel tubes. The tank MUST be positioned next to the chassis rail/ steel side plate with no gap between. Fuel tanks fitted behind the driver within the chassis rails may be of Aluminium providing that a steel plate is fitted to the rear of the car (minimum 3mm thickness) and that a securely fitted firewall is in place. Fuel cap and breather pipe must be as above. Fuel lines must be of metal or steel braided fuel hose.

5. The car MUST be fitted with front and rear bumpers constructed of steel. Both bumpers MUST be constructed with a flat surface 100mm (4in) deep. The MAXIMUM permitted bumper thickness is 30mm. The MAXIMUM permitted bumper width is 1675mm (66in). Bumpers are NOT permitted to protrude beyond the outside edge of the nerf-rails on either side of the car. Front AND Rear bumpers MUST measure 420mm (16 1/2 in) +/- 25mm (1 in) from the ground to the vertical centre of the bumper face midway between the chassis rails with THE DRIVER IN THE CAR. Bolt on bumpers MUST have a minimum of TWO secondary fixings to prevent the bupmper leaving the car should the mounting bolts break in an impact. Each secondary fixing MUST comprise of a steel chain made of MINIMUM 8mm thick diameter links an be joined by a shackle of similar size. The front bumper MUST be fitted with a central lower hoop to help prevent the car riding up over other cars. The hoop MUST have a horizontal centre section MINIMUM 300mm (12 in) wide and MINIMUM 150mm (6 in) deep from the underside of the bumper along the entire horizontal section. This hoop MUST be braced by 2 rear diagonal support struts. The front bumper MUST be fitted with a fence side UPPER hoop MINIMUM 150mm (6 in) / MAXIMUM 300mm (12 in) high from the top side of the bumper. The front bumper MUST also be fitted with a fence side LOWER hoop. This hoop MUST be a MINIMUM of 100mm (4 in) deep from the underside of the bumper. Sharp angles or tapers of less than 90 degrees that may cause tyre damage are NOT permitted on the on the bottom of this hoop. All bumper hoops MUST be made from steel with a minimum of 2.5 wall thickness and MINIMUM 25mm diameter tube or square.



6. A steel wheel guard MUST be fitted around the offside (right) rear wheel, from rear bumper to nerf-rail. The wheel guard MUST be bolted to its mounts at BOTH ends using MINIMUM 10mm high tensile nuts and bolts. Nearside (left) wheel guards are OPTIONAL but MUST be mounted as above.



- 7. Either Brisca F2 type wing or Spedeworth Superstox aerofoils are permitted
- 8. The tyres that are permitted to race are:

AVON 7.3

FALKEN 828 or 832 Yokohama A-O21R, Kingpin (185-70-13)

Spedeworth Hoosier Superstox Tyre

DMACK (types 195-70-13, DMG+1) A DMACK tyre must be fitted on the outside rear wheel at some Outlaw Tracks

9. The following engines are permitted for use:-

The Ford 2 litre SOHC NE type engine (FORD PINTO).

The Ford 1.8 litre Duratec (Engine Type 1.8L (M14)).

The Ford 2.0 Zetec engine .

These engines may be used in STANDARD form or MODIFIED as per the Technical Regulations for either BRISCA Formula 2 or SPEDEWORTH Superstox.

In the event of a competitors engine being sealed you will be required to state which regulation you engine falls in to.

ONLY the Weber 32/36 DGV or DGVA carburettor may be used with maximum sized chokes of 26mm and 27 mm.

The interchanging of the carburettor top from other Weber models is not allowed.

Differentials may be Limited Slip, Open or Locked.

A Locked diff is compulsory at some Outlaw Tracks.

Car must weigh minimum of 650kg to a maximum of 750kg without the driver at any one time.

STREET BANGERS (Mens & Ladies) - Min age 17yrs.

All racers must pit in the bottom Pits for safety reasons and to assist the smooth running when recovering vehicles.

Cars up to 1800cc unless there is a specific limit at certain meetings. No Mondeos, Vans or Pickups. MPV s must check with promotion.

Contact limited to pushing from behind and spinning cars either way. Following into the Armco, jacking stationary cars etc is not allowed, offenders will be loaded up and banned from Street Bangers. Number of laps will be determined by the entry.

CAR ELIGIBILITY AND PREPARATION

- 1. Any 2 wheel drive Saloon, Hatchback or Estate car allowed, carburettor, injection or turbo. Gearbox and differential must remain standard. Fuel injection may be changed to carburettor. Engine & running gear may be changed within the manufacturers range.
- 2. All lights, glass, exterior trims, wheel weights and complete tow bars must be removed. Sunroofs must be plated with at least body thickness metal. Plastic Bumpers must be removed.
- 3. All bulkhead holes must be sealed.
- 4. Dashboard removal is recommended. If not fully removed it must be removed as much as possible for drivers safety. Ignition switch must be accessible to driver and clearly marked ON/OFF. Steering lock removal is recommended, if retained the ignition key must be secured with a cable tie or wire loop to keep it near the switch.
- 5. Roll Cage An H frame must be fitted behind the drivers seat to act as a roll cage and seat support. Minimum 4 bolt fixing to roof and floor to protect the driver in the event of a rollover. All bolts must have good sized washers and be a minimum of 17mm head bolts. All bars in close proximity to driver to be well padded.
- 6. No armouring / welding whatsoever. Except drivers door where a plate must be fitted, it must be of flat plate, 8+. 15+deep, minimum 10mm and maximum 25mm thickness. It must not extend forward of the front pillar more than 6 inches or rear of the back pillar by more than 12 inches. It must be secured with min 4 substantial bolts with large washers. At least 2 Bolts must pass through the pillars. Drivers door only may be welded.
- 7. A single passenger doorplate (12" x 12" max) may be fitted.

- 8. Bonnet may be secured with 2 overlapping plates with the bolts through the bulkhead, not the bonnet. Or rear gusset plates may be fitted, not too big and behind suspension turrets. Boot lid / Passenger doors must be tied / taped shut, no bolts, no plates, no ratchet straps.
- 9. Front end of cars must remain standard, no re profiling / cutting / welding. No cutting back Focus rails. No changing bumper mounting bars between different makes.
- 10. No front engine or distributor protection allowed.
- 11. Radiator / Steam tank must be under the bonnet with breathers directed at the track. You may use a water tank instead of a radiator. The tank may be L shaped but must not extend over the engine or past the centre of the struts. The tank also must not extend down on the drivers side of the engine. Minimum 2 fixings, non pressurised and no Anti freeze.
- 12. Engines may be solid mounted. Mountings can be no more than 2+ infront of engine block though they may be moved to the rear of engine.
- 13. Seat must be high backed, incorporate a headrest and be securely fastened.
- 14. A fully approved safety harness (minimum 4 point fixing) to be fitted, bolted to the H frame or to sound floor i.e. Original mounting points or 75mm.x 75mm plates to be fitted under car as washers.
- 15. Fuel tank must be of stout construction with no more than 3 gallons capacity. No motorcycle tanks. Tank must be fitted into the passenger footwell or incorporated in a proprietary H frame. All tanks must have a sealed filler cap and a breather from top of tank to discharge through car floor. Fuel taps optional but if fitted must be of good quality. Original fuel tanks be removed or punctured.
- 16. Battery must be covered with rot proof material to avoid spillage, if in a vulnerable position under the bonnet it may be positioned inside the car in a securely fastened battery box, preferably in a box built into a proprietary H frame.
- 17. Cars must have good working footbrakes at all times.
- 18. Full / shortened exhaust systems must be retain a effective silencer box. No cherry bombs. Cars exceeding 98 decibels may be black-flagged by the clerk of the course.

- 19. All drivers must wear when racing, Fireproof overalls (Proban), gloves, Crash helmet which must have one of the following British Standard Numbers visible to the Scrutineer, BS 2495, 6658, Snell 70,80 & 90, EC22.05, P/J0511884 with visor and or goggles. Neck braces are also advisable. (Lace up neck braces must not be worn).
- 20. Maximum wheel size 6J. Alloy wheels must be fitted with the correct Bolts/Nuts. Tubes recommended, gaiters optional. Standard road tyres only, no competition or racing tyres.
- 21. Race Numbers to be displayed on the doors in contrasting colours and on a minimum 6+white roof fin with black numbers.
- 22. All racers must present a suitable fire extinguisher at scutineering, the extinguisher must remain accessible in the racers pit area for the duration of the days racing. Extinguishers must be maintained in top class condition.
- 23. Unless there is a specific big team event no more than 4 registered racers cars may be painted in team colours at any Standlake meeting.
- 24. Anyone adding illegal parts after having been scrutineered will incur a Standlake Arena ban.
- 25. The only person allowed to race a car is the person named on the scrutineering sheet. Any change should be cleared with race control.
- 26. Everything you bring to the track must be taken away at the end of the day especially punctured wheels; bumpers that fall off MUST be recovered and taken away.
- 27. These rules are primarily for drivers safety, it is however impossible to guarantee drivers safety and all racers should realise they race at their own risk. It is recommended that all racers take out their own Personal Accident Insurance to cover them against injury whilst racing.
- 28. Scrutineers and Promotion's decisions are FINAL.

TEENAGE STREETS - age 13 - 16yrs.

All racers must pit in the bottom Pits for safety reasons and to assist the smooth running when recovering vehicles.

Contact limited to pushing from behind and spinning cars either way. Heavy contact, including, but not limited to following into the Armco & jacking stationary cars is not allowed, offenders will be loaded up and banned from the class.

Car Eligibility . 1300cc maximum engine size. Any car listed as suitable for Micro bangers will be eligible for Teenage Streets. The full list is on the fixture page of the Standlake Arena website: www.standlakearena.co.uk

Car Preparation . cars to be built in line with Street Banger Rules however with the addition of a fabric window net on the drivers side door.

Safety Equipment . it is mandatory for all racers to wear a neck brace in addition to the standard safety equipment listed within the Street Banger rules.

Drivers with no previous history of racing must be able to demonstrate an ability to control the car under race conditions. This can be done on a race day . in good time before the start of the meeting, or on select days prior to a meeting . please contact the promotion to confirm.

NATIONAL BANGERS - Min age 17yrs.

All racers must pit in the bottom Pits for safety reasons and to assist the smooth running when recovering vehicles.

Banger racing is a full contact sport - These rules are primarily for drivers safety, it is however impossible to guarantee drivers safety and all racers should realise they race at their own risk. It is recommended that all racers take out their own Personal Accident Insurance to cover them against injury whilst racing.

BANGER RULES AND CAR PREPARATION

 Deliberate driver side contact and central T bones to either side are not allowed. No racing the opposite way. No attacking on or off the centre green. No jacking stationary cars. These are all load up or bannable offences.

- 2. Any Saloon, Hatchback or Estate car allowed, carburettor, injection or turbo. Various cc limits apply at all meeting, please check fixture list for cc limits at each meeting.
- 3. No Pickups, No station wagon or off road 4 x 4 unless at a specified meeting. Car derived 4 x 4 (Sierra etc) are allowed. Large American and Chassis cars can only race in the Unlimited class. No Previa type MPV of or Imperial type American cars.
- 4. No Mondeos in Unlimited Bangers
- 5. Bangers built to National Banger spec allowed.
- 6. Sensible engine swaps are allowed, but not to enable a large car to race in a lower cc class.
- 7. Cars to be of metal construction.
- 8. Unless there is a specific big team event no more than 4 registered racers cars may be painted in team colours at any Standlake meeting.
- 9. Full exhaust / silencer system must be retained or fitted and every effort made to retain it during the days racing. No cherry bombs. Noisy cars may be black flagged and not allowed to race.
- 10. All glass, screens, exterior and interior trim, mirrors, lights, wheel weights and drawbar ball hitches to be removed. Dashboards to be removed.
- 11. Sunroofs all glass must be removed and a sunroof should be covered with a single metal sheet and secured in at least 6 different places. A steel sunroof should have a plate bolted across it to stop it coming off.
- 12. No seam welding, or armouring whatsoever.
- 13. Cars with distributors / Cam belts in a vulnerable position may fit a small guard fastened only to the engine. 3mm max thickness.
- 14. Roll Cage An H frame must be fitted behind the drivers seat to act as a roll cage and seat support. Minimum 4 bolt fixing to roof and floor to protect the driver in the event of a rollover. All bolts must have good sized washers and be a minimum of 17mm head bolts. All bars in close proximity to driver to be well padded.
- 15. A flat doorplate 8+. 15+ deep, minimum 10mm maximum 25mm thickness must be fitted. It must be securely bolted with not less than 4 bolts & large washers, it must overlap A and B posts. It must not extend forward of the front pillar more than 6 inches or rear of the back

pillar by more than 12 inches. 2 fixing Bolts must go through the pillars, Bolt thread inside the car must be kept to a minimum.

- 16. Doors, bonnet and boot lid to be securely fastened. Doors & boot may be tack welded with no more than 5 x 25mm tacks. Drivers door must be bolted or welded. Other doors may be secured with Max 12+x 12+ plates. No more than 4 securely fitted bonnet bolts protruding not more than 4". No double bonnets or bumper tyres.
- 17. All water & coolant must be under the bonnet, steam tanks must be no further forward than the front of the engine and not fastened to the engine. The cooling system should be non-pressurised with an overflow pipe leading from the highest point down to the underside of the car. Antifreeze must be drained and replaced with water.
- 18. Seat to be secure, sound and supported by the roll cage. High back seat and head with restrainer are compulsory.
- 19. Batteries to be securely fastened and completely covered with rot proof material to avoid spillage.
- 20. All cars must have good working foot brakes, drivers must not race if brakes fail.
- 21. Diffs may be locked, tyres may be gaitered.
- 22. Petrol tanks must be of stout construction, of no more than three gallon capacity, carrying minimum amount for event. No motorcycle fuel tanks. The petrol tank must be securely fastened, as far as is practicable away from driver. Fuel lines must be secure and sound with no leaks. All tanks to have a sealed filler cap with a breather pipe from the top of the tank discharging through the car floor. Original tank must be removed or punctured with a large hole and must not be used or ballasted.
- 23. Ignition / Kill switch must be clearly marked and must cut the fuel supply.
- 24. All racers must present a suitable fire extinguisher at scutineering, the extinguisher must remain accessible in the racers pit area for the duration of the days racing. Extinguishers must be maintained in top class condition.
- 25. Racers to display their race numbers on the doors and an appropriately sized roof fin, black on white or white on black.
- 26. Crash Helmet to BS 6658, Snell 70, 80 & 90 EC 22.05 P/J 0511884 standard.

- 27. Cars to be fitted with proprietary or approved 4 point min safety harness, securely bolted with large washers and plated to sound metal.
- 28. All drivers must wear overalls and gloves that are in good condition. It is compulsory you use Flame retardant Proban or higher specification material overalls. Neck braces and the use of flame-retardant balaclavas is highly recommended. Lace up neck braces must not be worn. Wet weather clothing must be worn as well as, not instead of overalls.
- 29. Cars may be re scrutineered at any time during the meeting, if it is felt they are unsafe they will not be allowed to race.
- 30. The only person allowed to race a car is the person named on the scrutineering sheet. Any change should be cleared with race control.
- 31. Anyone adding illegal parts after having been scrutineered will incur a Standlake Arena ban.
- 32. In the interest of the <u>safety of the driver</u>, racers presenting their cars for scrutineering and <u>failing to comply with these rules may not be allowed to race.</u>
- 33. ALL WHEELS & TYRES & RUBBISH MUST BE TAKEN HOME. Cars may be left for scrap subject to the appropriate charge being paid / collected and cleared with Keith.
- 34. These rules are primarily for drivers safety, it is however impossible to guarantee drivers safety and all racers should realise they race at their own risk. It is recommended that all racers take out their own Personal Accident Insurance to cover them against injury whilst racing.
- 35. Scrutineers and Promotion's decisions are FINAL.

RACERS PROCEDURE ON RACE DAYS

Top Pits are for non contact classes only.

Street Bangers & National Bangers must pit in the Bottom Pits for safety reasons and to enhance the smooth running of the meetings.

Park up in the pits and unload quietly, no race engines before11am. Attend to any paper work you need to do i.e. registration payments, fill in the scrutineering form you were given on the gate when you came in.

Please drive race cars slowly in the pits at all times.

Get your car scrutineered in the designated area.

Follow the programme and when it is your turn to race take your car slowly and wait behind Race Control. Non Contact classes must check their Grid Position (sheets pinned on building) Proceed slowly and line up on your grid place (no extra laps, no spinning wheels or static burnouts)

Do not exit your car during a race, stay belted and helmeted.

At the end of the race proceed slowly back to your pit area.

Race Control is out of bounds during racing.

Have a good day and when you leave please drive slowly through the pits and carefully through the Villages.

STANDLAKE ARENA CONTACTS

Web Site www.standlakearena.co.uk

Email standlakearena@hotmail.co.uk

Contact Keith Hook - 01993 851002 / 07720 372842

Carolyn Simmonds - 01993 851215

Pete Simmonds - 07531818760

SEGTO / F2 rep Andy West - 07834859885

SCRUTINEERS CHECK LIST

- 1. Log Book / Photo
- 2. Helmet BS 6658 Snell 70/80/90
- 3. Overalls
- 4. Gloves
- 5. Bonnet Fixings
- 6. Engine (visual)
- 7. Engine sealing holes
- 8. Carb (visual)
- 9. Rad/Dist Protection
- 10. Ironing up (Front)
- 11. Firewall (Front)
- 12. Brake Reservoir
- 13. Laminated Screen
- 14. Perspex Windows
- 15. Seat & Fixing
- 16. Seat Harness Fixing
- 17. Steering
- 18. Brake Pedal
- 19. Brake Pipes
- 20. Fuel Pipes
- 21. Ignition Switch/Instruments
- 22. Ignition On/Off
- 23. Mirror
- 24. Exhaust Cover
- 25. Fire Extinguisher
- 26. Washer Tank
- 27. Roll Cage
- 28. Chicken Bar

- 29. Centre Bar
- 30. Joint Webs
- 31. Foot Plate
- 32. Brake Lights
- 33. Boot Fixings
- 34. Fuel Tank
- 35. Fuel Pump
- 36. Battery
- 37. Firewall (Rear)
- 38. Ironing up (Rear)
- 39. Wheel size & weights
- 40. Tyres, Type & Size
- 41. Tubes
- 42. Spacers
- 43. Lettering
- 44. Numbers
- 45. Roof Fin
- 46. General Tidiness
- 47. Exhaust Noise

JUNIORS

- 48. Steering Wheel
- 49. Door Net
- 50. Crotch Strap
- 51. Dash Bar
- 52. Double Chicken Bars Drivers Side, Single Passenger Side

PASS

A = PASSED TO RACE

B = PASSED TO RACE TODAY BUT FAULTS TO BE RECTIFIED BEFORE NEXT RACE MEETING

C = NOT PASSED TO RACE

DATE	COMMENTS & FAULTS	SCRUTINEER

MOTORSPORT CAN BE DANGEROUS AND MAY INVOLVE INJURY OR DEATH

Read carefully before signing to ensure you agree

- 1. The answers given by me in this licence application are true.
- 2. I will familiarise myself with the Rules and regulations governing the racing. Available online at: www.standlakearena.co.uk or in race control.
- 3. I fully understand the type of the events which the licence allows me to enter and the rules and regulations that apply to such events and to competitors and will comply with them.
- 4. I will ensure that before I enter any event I am competent to compete and that any vehicle that I use is safe and fit for the competition and nature of the course.
- 5. I will satisfy myself (by sighting lap or otherwise) before taking part that the venue and track is acceptable to me with regard to its features and physical layout (unless prohibited to do so).
- 6. I will NOT enter or take part in any competition where I have a doubt as to my safety.
- I will tell you immediately if, for any reason, I believe that I am no longer able to satisfy the terms of this licence or I become aware that I have become unable to compete due to physical or other disability.
- 8. I agree to accept the risks of injury and death that are inherent in motorsports and agree to take part at my own risk.
- 9. If under the age of 18, my parent / guardian has read the above and signed the declaration and agreement.